SUBURBAN RETREAT

Modern Romance



INTERIOR DESIGNER THERESA CASEY TRANSFORMS A YOUNG COUPLE'S TIRED SUBURBAN HOME INTO A SOPHISTICATED, CHARACTER-FILLED SPACE.

Text by BARBARA SGROI | Photography by DONNA GRIFFITH



RIGHT: In the family room, Casey removed heavy crown moulding, then coated the panelling and built-in oak bookcases in a contemporary blue-grey shade. A 9'-long custom sofa and lipstick-red Womb chair by Eero Saarinen make it a welcoming retreat. OPPOSITE, TOP LEFT: Small changes made a big difference in the kitchen. Contractors Kings Haven Construction added a horizontal panel and crown moulding above the existing cabinets and painted them a warm cream colour. To freshen up the island, end panels were added to eliminate the overhangs, and it was painted steel grey. A new cubby over the sink displays vintage tins.

TOP RIGHT: Refacing the fireplace in Cipollino marble added an unexpected shot of pattern in the principal suite's sitting area. Drapes in a Kravet floral are hung at the ceiling to make the room feel higher. BOTTOM: A rustic wooden rack in the entry gives Ariel a spot to create playful vignettes with beloved vintage objets.






It was the ultimate wedding present: a five-bedroom house in Maple, Ont., a leafy suburb where backyards are huge and you almost need binoculars to see your neighbours. So two years ago, when Ariel and Rick Zhu found out her parents had bought the house for them, they could hardly believe their luck. "We're from China, where you really don't have this kind of space," says Rick, an MBA student at the Schulich School of Business in Toronto. The busy expats originally met in Scotland in 2007, while she was studying music at the Royal Conservatoire of Scotland, before moving to Canada in 2010.

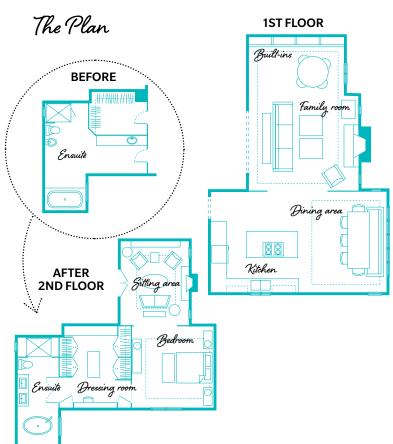
But when they laid eyes on the interior of the 20-year-old house, the couple were somewhat disappointed — it wasn't exactly what they had in mind. Honey-coloured oak panelling and bookcases paired with cherry floors stained orange dominated the family room, while dated cabinets and a dingy backsplash boomed in the kitchen.

The pair called in Toronto interior designer Theresa Casey. "Her designs really appealed to us because they feel very European. They remind me of Paris," says Ariel. They tasked Casey with adding warmth and style to the cavernous house and creating living areas that reflected the couple's youth and sophistication (including a new walk-in closet for Ariel). They also wanted the decor to embrace their Chinese heritage — something Casey achieved in unique ways.

The reno budget wouldn't stretch to the whole house, so Rick and Ariel focused on the kitchen and family room downstairs, and the principal suite upstairs. In the process, they got something that hadn't been on their wish list: an array of nooks and shelving for Ariel to display her beloved vintage curios and collectibles — a muchneeded touch of character for the home.









76 H&H FEBRUARY 2013 SEE SOURCE GUIDE H&H FEBRUARY 2013 77





BIG CHANGES



the Kitchen

PROBLEM: The cabinets were dated and heavy, and made the floor look stark. SOLUTION: For a more classic and slightly unfitted look, cabinets along the walls were lightened and brightened with a coat of warm white, and the island was dressed up in a dark grey hue (page 77).



the Ensuite


PROBLEM: It was spacious, but clinical and truly uninspired.
SOLUTION: Every surface was redone, and the room is now one of the most elegant thanks to a dark-wood vanity, stone counters, muted brass taps and a dramatic mural (opposite).



the Family Room

PROBLEM: Handsome built-ins and panelling were finished in a drab tone that clashed with the floor.

SOLUTION: Cosmetic changes transformed the room (page 76). Walls and shelving in soft grey-blue create a colonial mood that's balanced by modern furniture perfect for a young family.



the Principal Bedroom

PROBLEM: It was enormous, echo-y and undecorated — with bitsy mouldings.
SOLUTION: The space was divided — thanks to a hefty, character-boosting panelled doorway — into a cosy sleeping area and a chic, airy sitting room (page 78).







